
Making payments online is the most convenient way to pay your fees. You may pay online with a Credit/Debit Card by logging into you Student Information System "SIS":

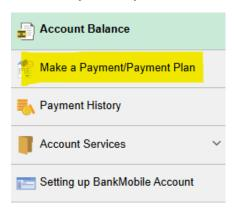
http://www.mycollege.laccd.edu or https://sso.laccd.edu/adfs/ls/idpinitiatedsignon.aspx?loginToRp=csprd.laccd.edu

To pay fees in your portal, on the home screen click on the following:

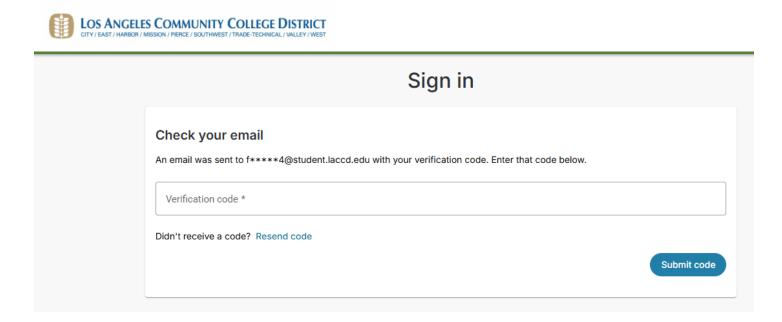
# \*STUDENT ACCOUNT



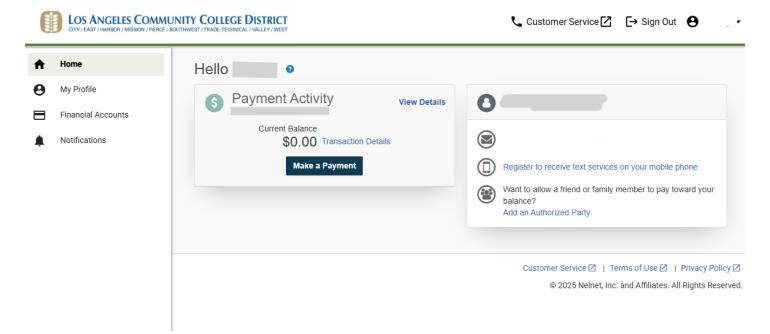
### \*Made A Payment/Payment Plan



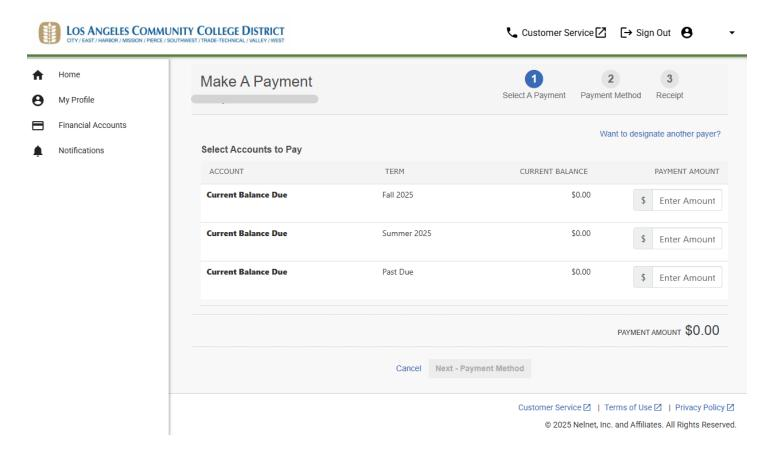
You must go through the verification. Nelnet will send a verification code to your student email. Be sure to enter the verification code correctly.



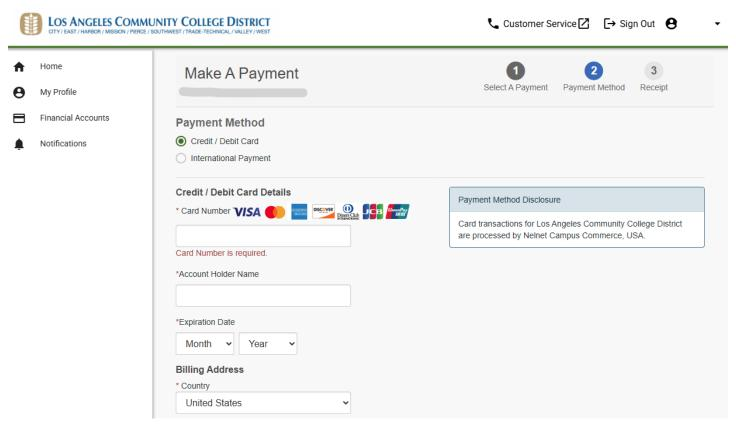
#### On this screen, click "Make A Payment"



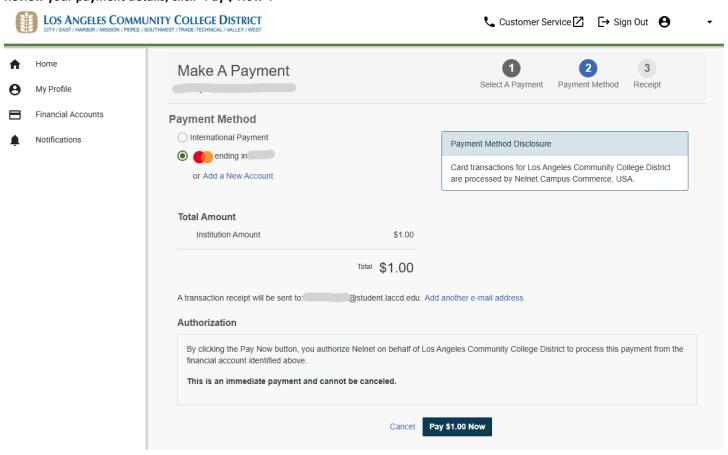
#### \*SPECIFY THE AMOUNT YOU WANT TO PAY



#### \*SELECT CREDIT/DEBIT CARD, enter your card information and click "SAVE & CONTINUE"



## Review your payment details, click "Pay \$ Now".



\*WHEN THE PAYMENT PROCESS IS COMPLETE, YOU WILL SEE THE FOLLOWING SCREEN and your receipt will be emailed to your school email.



rour payment for visco mas been	authorized and submitted.
A transaction receipt was sent to	@student.laccd.edu.
	Proceed to Home
Summary	
Institution	Los Angeles Community College District
Customer	
Student ID	
Payment Date	22 May 2025
Account Holder Name	
Account	Mastercard -
Institution Payment Amount	\$1.00